

SECTION

X

Special Tooling Solutions

Special Tooling Solutions

Superion[®] | Insta-Quote[®] | Engineered Specials



Specialty is Our Specialty

When it comes to designing and developing special solutions for customers, Allied Machine is the top choice. Our engineers see applications in ways many others don't, and that ability allows us to win situations that haven't been won before.

If you have a particularly unique or difficult application, give us a call. Most of our tooling can be tweaked as specials, and we can create entirely new concepts if alterations to standard product won't do the trick.

After all, everyone deserves some special attention.



Your safety and the safety of others is very important. This catalog contains important safety messages. Always read and follow all safety precautions.



This triangle is a safety hazard symbol. It alerts you to potential safety hazards that can cause tool failure and serious injury.

When you see this symbol in the catalog, look for a related safety message that may be near this triangle or referred to in the nearby text.

There are safety signal words also used in the catalog. Safety messages follow these words.

WARNING

WARNING (shown above) means that failure to follow the precautions in this message could result in tool failure and serious injury.

NOTICE means that failure to follow the precautions in this message could result in damage to the tool or machine but not result in personal injury.

NOTE and **IMPORTANT** are also used. These are important that you read and follow but are not safety-related.

Visit www.alliedmachine.com for the most up-to-date information and procedures.

Special Tooling Solutions Contents

Introduction Information

Overview of Specials Capabilities .							. 2	- 3
-------------------------------------	--	--	--	--	--	--	-----	-----

Insta-Quote®

Program Overview	5
User Guide	9
T-A [®] Inserts	C
T-A [®] Holders	1
GEN3SYS® XT Holders	2
ALVAN [®] Reamers	3

Engineered Specials

Insert Designs							•				. 14
Vaccum Drill											. 15
Guided T-A®				•							. 16
Success Stories							• •				. 17
i-Form		•								18	- 19
Special Design Examples		•								20	- 21
QDSI™ Inserts	•	•	 •	•		•		•		22	- 23
Send in Your Own Design					•				 •	24	- 25
Deep Hole Drilling Guidelines											. 26

Special Tooling Options

Special Tooling is Our Specialty

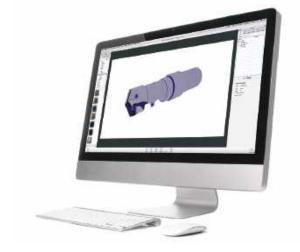
Allied Machine offers three methods for obtaining special tooling to solve any application problem you encounter: Superion[®], Insta-Quote[®], and Engineered Specials. We know standard tooling can't be the answer for everyone, and that's why we specialize in developing unique tooling to fit your needs.

Many of our products can be altered as specials. In fact, many of our standard items are results of frequently requested special features. Many times, one special design can end up solving problems for multiple customers across a variety of industries. Our specials capabilities truly set us apart from our competition.

Our Application Engineering team and Field Sales Engineers are trained and highly skilled to develop unique solutions that you won't find anywhere else. If you need special tooling, give us a call. Let us be the ones to tell you it can't be done. But don't expect us to.

1

SUPERION Solid Carbide Specials




Advanced Capabilities

With the addition of the Superion solid carbide products, Allied Machine can now provide made-to-order special tooling to better help customers achieve optimal performance and productivity in their holemaking applications. Give us a call today and see the new solutions we can provide.

Made-to-Order Solid Carbide Specials

- PCD Tooling.
- Burnishing Drills.
- Solid Carbide Drills.
- Step Drills / PCD Step Reamers.



FILIE

Products Available:

- T-A[®] Inserts.
- T-A[®] Holders.
- GEN3SYS[®] XT Holders.
- ALVAN[®] Reamers.



See pages X: 6 - 13

X: 2



Engineered Specials

When the requirements of your application fall outside the limitations of Insta-Quote, your special tooling becomes an Engineered Special. These are tool designs that our engineers get to create and develop specifically for you.

Reasons to Call:

- Many standard products can be specially engineered.
- Allied Machine specials can save you time and increase tool life.
- Our engineers have the skills and knowledge to create designs that meet the challenge.



www.alliedmachine.com | 1.330.343.4283

Α

DRILLING

В

X

Industry Solutions

Every Industry Needs Some Special Attention

Many specific industry applications can be tricky, and processes can change drastically from one sector to the next. Allied's Field Sales Engineers and Application Engineers work together to develop breakthrough solutions that help customers master processes that before seemed impossible to improve.

You know your parts. You know your materials. You know what works and what doesn't. All you need to do is let us know what you're dealing with, and we'll take it from there. Whether you're machining the wings of an airplane or the engine block in a new car, we'll develop the right design to solve the problem you're facing.

For more industry examples, see Allied Machine's case studies at www.alliedmachine.com/RealLifeResults.



Automotive Engine Block

COMPLEX SOLUTIONS

INNOVATIVE SOLUTIONS

LONG SOLUTIONS



Aerospace Central Fuselage Wing Box



Heavy Machinery Track Links



Oil and Gas Heat Exchanger С



EVERY PROBLEM HAS A SOLUTION

www.alliedmachine.com | 1.330.343.4283

Α



Solid Carbide and PCD Tooling Solutions

WHAT IS SUPERION?

Superion capabilities provide cutting-edge solutions in both solid carbide and PCD tooling.

WHY SHOULD YOU USE SUPERION?

- State-of-the-art manufacturing automation allows for high repeatability and consistency, regardless of the quantity you need.
- Superion provides application-specific solutions tailored to meet your toughest demands.
- Superion tooling excels in difficult and unique material applications.
- Our goal is to provide you a quality solution to exceed your need on a schedule that satisfies.

WHEN SHOULD YOU USE SUPERION?

AEROSPACE / Landing Gear Components

AUTOMOTIVE / Crankshafts

- When finish is critical and dimensions are tight, Superion will deliver a tool to maintain your tolerances.
- When your tooling budget requires regrinds and the ability to remanufacture, Superion tackles your needs.
- If you're dealing with CFRP or other unique materials, Superion tooling is the right solution.











С





Х

SPECIALS





DRILL BURNISH TOOLS

Reduce cycle time, increase throughput, and increase profitability by combining roughing and finishing operations using our burnishing geometry for applications in which surface finish and hole tolerance are critical.

COMBINATION TOOLS

Combine multiple steps and various profile features to improve throughput. Combination tools reduce cost per hole and increase profit potential.

SOLID CARBIDE TOOLS WITH COOLANT

Solid carbide solutions optimize the manufacturing of manifolds. Most port specs call for at least three steps, and combining these features can reduce costs and increase throughput.

SOLID CARBIDE STEP TOOLS

You can rely on Superion's state-of-the-art manufacturing facility, built specifically to satisfy the customer's needs. Whether it's 10 drills or 1,000 drills, Superion will provide consistent and effective solutions to your production needs.

www.alliedmachine.com | 1.330.343.4283

В


Α

DRILLING

Solid Carbide and PCD Tooling Solutions

From Concept to Reality

Allied's team of engineers is ready to assist you with your application. We'll gather all the information we need about your application and turn your concept into reality. Give us a call today, and we will collaborate with you and listen to your needs, formulate a concept, develop the model, and build the solution.





The Challenge of CFRP Materials

Carbon fiber material is ideal for industries that require components with high strength and rigidity without increasing weight. In other words, these products need to be really strong and sturdy but also really light. For example, the aerospace industry revolves around aerodynamics, which is why carbon fiber is utilized to increase the quality of aerospace components without increasing the weight.

Many other metals are composed of uniform properties that are the same in every direction. Carbon fiber, on the other hand, is made of fabrics that are specifically positioned in different directions. This configuration increases the strength and rigidity of the material, but it also makes carbon fiber much more difficult to drill.

Results When Drilling Aerospace-Grade Carbon Fiber



Holes drilled with CVD drill insert



Holes drilled with PCD tooling

Just Look at That!

These images tell the whole story. Check out the holes drilled by the PCD tooling versus the CVD insert. Notice the excessive delamination on the first group of holes. The PCD tooling avoids most delamination, resulting in an excellent hole in the difficult-to-drill carbon fiber material.

Carbon fiber has high strength that causes:


- Wear on the cutting tool.
- Splintering/fraying of the hole.

As you can see, the first test experienced these problems. The PCD tooling, however, successfully drilled clean holes.

Х

Insta-Quote®

Design Your Custom Tooling



Design your custom tooling and receive a drawing and quote...all within *minutes*.

iq.alliedmachine.com



Design Your Own Solutions

Insta-Quote is an online program that allows you to design and quote your own tooling in a matter of minutes. After you log in, Insta-Quote will guide you through the steps to gather all the necessary information and generate the solution you need. Within the system, you can choose from the following tools to design:

- T-A[®] Inserts.
- T-A[®] Holders.
- GEN3SYS® XT Holders.

Along with designing these products as specials, Insta-Quote can also help you create your item number for ALVAN® Reamers. Because reamer item numbers do not follow the same method as Allied Machine's standard products, you must build your reamer item numbers. Insta-Quote can do that for you.

- Replaceable Head Style.
- Monobloc Style.
- Cutting Ring Style.



Design anytime from anywhere. Available online 24/7.



Α

В

Х

X: 6

0

Select Activity 2 On this screen, you can choose to create a new tool, edit a previous tool, update your quote, or copy a previous item. ALLIED MACHINE Select Item Type **IMPORTANT:** 0 5.400 Ho progress. Select Tool Type Choose the type of special tool you would like to create. The options include T-A® inserts, T-A® holders, GEN3SYS® holders, replaceable head reamers, monobloc reamers, and cutting ring reamers. www.alliedmachine.com | 1.330.343.4283

Where Do I Find Insta-Quote?

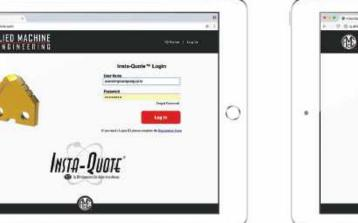
There are two ways to get to the Insta-Quote program. You can visit the Allied Machine homepage (www.alliedmachine.com) and find it under the Online Tools section of the upper navigation.

Or you can simply go to iq.alliedmachine.com to access Insta-Quote directly.



ALLIED MACHINE

iq.alliedmachine.com OR



Log In

1(1)

1

6

3

Insta-Quote®

User Guide

Fill in "User Name" and "Password" and click the login button. If you do not have a login, just click the "Registration Form" option beneath the login button and submit your registration.



Select Activity

The right and left arrows will navigate you through each step. **DO NOT** use the web browser's back and forward buttons; doing so may result in loss of



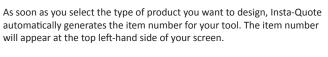
What Is My Item Number?

В

BORING

С

REAMING





First Part of the Item Number:

This represents the date you began designing your tool (ex. 170209 = February 9, 2017).

Second Part of the Item Number:

This is the reference number for that specific item. If you begin designing another tool on the same day, the first part of the new item number would be the same, but the reference number would be unique to that new item.



Shank Selection

4

Select the shank type you require and then click the right arrow button **b** to proceed.



Shank Options

After choosing the shank type, you will be provided with additional shank options (if applicable). Once your selections are made, click the right arrow button **>** to proceed.



Select Body Style

6

Choose the holder style you need, and then click the right arrow button **b** to proceed.





Body Options

After choosing the holder style, you will be provided with additional holder options (if applicable). Once your selections are made, click the right arrow button **b** to proceed.



8

On this screen you will select your coolant options. When finished, click the right arrow button 🕨 to proceed.

5

D

7



Contact Information

9

Complete the contact details and select a language for the drawing. Click the "Quote Item" button to proceed.



10 Quote Your Item Once you have se

Once you have selected "Quote Item," a box will appear to let you know the estimated time remaining before your quote and drawing are created (typical wait time is less than 1 minute).

NOTE: Your pop-up blocker must be disabled in order to view the downloaded files.



Insta-Quote

Design Your Custom Tooling


Α

DRILLING

В

BORING

Insta-Quote[®] Custom Tooling



Carbide: C1, C2, C3, C5

В


BORING

С REAMING

Α

Insta-Quote[®] Custom Tooling

T-A[®] Holders



t WARNING Refer to Speed and Feed charts for recommended adjustments to speeds and feeds. Refer to page X: 26 for deep hole drilling guidelines in this section of the catalog. Visit www.alliedmachine.com/DeepHoleGuidelines for the most up-to-date information and procedures. Factory technical assistance is available for your specific applications through our Application Engineering Team. SPECIALS | Special Tooling Solutions

Insta-Quote[®] Custom Tooling

GEN3SYS® XT Holders

В

BORING

С

REAMING

D

BURNISHING

Ε

THREADING

Α



Though Insta-Quote incorporates special designs for GEN3SYS XT holders, it does not include options for designing special GEN3SYS XT inserts. GEN3SYS XT holders utilize standard GEN3SYS XT inserts, which can be found in Section A20 of the product catalog.

If you need a special insert or would simply like to discuss options for designing one to fit your application, please contact us, and we can create a special design as an engineered special. GEN3



GEN3SYS XT insert designed for specific aerospace application

t. WARNING Refer to Speed and Feed charts for recommended adjustments to speeds and feeds. Refer to page X: 26 for deep hole drilling guidelines in this section of the catalog. Visit www.alliedmachine.com/DeepHoleGuidelines for the most up-to-date information and procedures. Factory technical assistance is available for your specific applications through our Application Engineering Team.

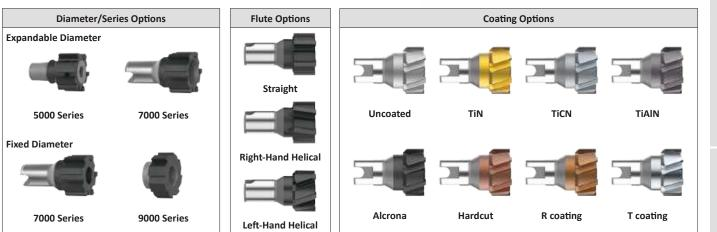
Insta-Quote[®] Custom Tooling

ALVAN® Reamers

Use Insta-Quote to Build Your Part Numbers


Insta-Quote can help you find or build the ALVAN® Reamer item numbers you need along with the price and delivery of the items. It can also give you the recondition item and delivery. Just follow the steps, and Insta-Quote will guide you through the process.

Replaceable Head Style




Insta-Quote

Monobloc Style



Cutting Ring Style



Α

Ε

THREADING

Insert Designs

Α

DRILLING

В

С

REAMING

OUR SOLUTION

T-A® PCD Drill Insert



- C3 carbide substrate increases tool life.
- PCD tip is specifically designed for carbon reinforced polymer (CFRP) material.
- Notch Point[®] geometry, special corner clip, and drill point angle help minimize delamination upon exiting the hole.

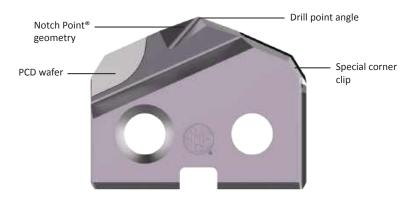
YOUR ADVANTAGE


Take control of carbon fiber reinforced polymer applications. The T-A PCD drill insert can provide the hole quality you need to produce successful quality parts and reduce scrap.

Polycrystalline Diamond Insert

What allows the polycrystalline diamond (PCD) insert to generate such high success in aerospace carbon fiber is the sharp cutting edge that provides clearance cutting and reduces delamination. The PCD wafers improve the wear resistance.


While other tools encounter massive tearing when exiting the hole in carbon fiber, the PCD insert geometry, along with precise OD corner prep and Notch Point® technology, encounters minimal delamination. This produces a near-perfect, tight tolerance and smooth hole.





See the following results from a customer who was experiencing difficulty when drilling CFRP material:





Infinite Solutions

Though Insta-Quote® and i-Form are incredible special tooling systems, some applications require a deeper level of engineering to accomplish the optimal results. No matter what the application may be, Allied Machine engineers have the knowledge, experience, and expertise to design and develop a special product to exceed your expectations.

Engineered Specials are not limited to T-A® or GEN3SYS® XT products. In fact, Engineered Specials can be created for most products offered by Allied Machine, including APX™ Drill, Opening Drill®, AccuThread® 856, Wohlhaupter® boring products, and many other product families.

Е THREADING





Back Chamfer with Chip Breakers



Special Step



Noncenter Cutting and Chamfer



Special Point



Special Inverted **Coring Geometry**



Flat Bottom with Pilot, Corner Radius, and Chamfer



Special Corner Radius

Multiple Step

X: 14

Back Chamfer

without Chip Breakers

Featured Design | GEN3SYS® XT Vacuum Drill



The GEN3SYS XT® Vacuum Drill allows you to reap the productivity benefits of the GEN3SYS® XT outside of a fixed-position machine tool. The Vacuum Drill technology attaches to a hose to remove material that flows up through the internal flute of the drill. This versatile ability allows the drilling process to move from location to location, performing operations on large components.

The design of the GEN3SYS® XT insert increases penetration rates, which can lower your production time and decrease operation costs. Available in multiple material-specific geometries, the GEN3SYS® XT has a solution for most applications.

OUR SOLUTION

GEN3SYS® XT Vacuum Drill

- · Spent coolant and chips are evacuated through an internal flute.
- Guided body diameter to run through a drill bushing.
- Replaceable tip for quick and easy insert change.

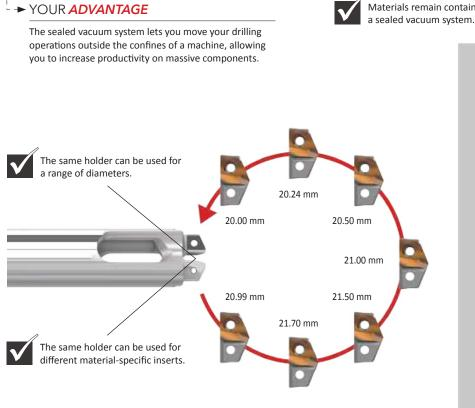


Drilling in CFRP (Carbon Fiber Reinforced Polymer)

- These applications are run with the vacuum only (no coolant).

Drilling in Metal

- These applications are run with the vacuum and coolant or mist.
- Recommended to be run with a micro peck cycle.



Materials remain contained in

В

BORING

С

REAMING

D

BURNISHING

Α

Α

DRILLING

В

BORING

С

REAMING

Featured Design | Guided T-A®



Guided T-A Highlights

- Two adjustable Torx[®] PLUS screw pins allow for diameter adjustment to • reduce TIR.
- Provides improved tool life and hole finish.
- · Guided wear pads improve hole straightness.
- · Coolant-through design with multiple coolant outlets along the drill holder provides stability in deep hole drilling applications and also improves chip evacuation.






Automotive

Industry Application Aerospace

Triple Coolant Outlets

- · Additional coolant outlets help keep the holder straight and precise.
- Longer holders experience and maintain increased stability in deeper holes.





Locate the two adjustable Torx® PLUS screws (one on each side).

The Proof is in the Numbers

The following results came from a real-life application that utilized the Guided T-A. The customer was experiencing a high scrap rate and needed to find a solution to eliminate the problem.





Loosen each screw.






Adjust insert position.

240

Tighten each screw.



Χ

Ε

THREADING

Number of Holes Drilled: **ONE Competing Insert & Holder** 80 $(\bigcirc$ 320

In this application, Allied Machine:

• Eliminated \$240,000 in scrap per year.

160

- Optimized the chip formation.
- Enhanced the chip evacuation.
- Provided excellent surface finish.

INCREASED tool life by

Success Stories

Real-Life Results

Below are five brief success stories. Each one provides an overview of specific situations when our special tooling achieved top-quality performance for our customers. For more in-depth case studies, go to www.alliedmachine.com/RealLifeResults.





Industry Application Oil & Gas

Special AccuPort 432[®] Port Contour Cutter

Hydraulic Manifolds

- · Eliminated multiple tools in the process.
- Eliminated regrinds.
- Improved performance in cross hole applications.

Industry Application **Heavy Equipment**

Special T-A® Holder & Insert

Axle Shafts

- 100% increase in tool life.
- \$7,500 reduction in setup costs.
- Eliminated scrap that was caused by setup issues.





i-Form Drill

Barrel Nut

- Eliminated three tools in the process.
- Reduced cycle time by 25%.
- Improved chip formation.





T-A® Rim Drill

Aluminum Wheels

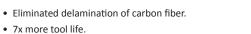
- 50% increase in penetration rates.
- 50% increase in tool life.
- Eliminated regrinds.





Industry Application Aerospace

Special Carbide Clad T-A® Holder with Diamond Coated Insert Carbon Fiber Landing Arm



• Special shank threads directly into drill unit for easy tool change.















Х

X: 17

В

BORING

С

REAMING

D

BURNISHING

Ε

THREADING

i-Form Custom Indexable Drill / Form Tool System

Any Way You Want It

What if you could utilize complex forms that only seem to be available as brazed or solid carbide tools? Allied Machine's i-Form custom indexable drill/form tool system allows for complex designs with a replaceable cutting edge. This will reduce setup times and eliminate regrinds, allowing you to increase your productivity and reduce costs. Don't settle for being good when the possibility of being great is right in front of you.

This is just a small sample of what you can do.

BORING

С


REAMING

D

Α

DRILLING







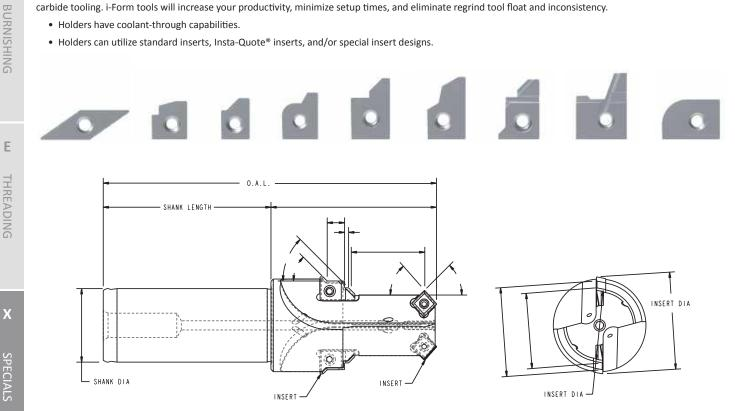




Design Complex Forms for ANY Hole Style


i-Form allows you to design complex forms for any style hole with increased productivity. The i-Form product line - both pilot inserts and form inserts - creates custom engineered forms that provide complex designs with replaceable cutting edges and improved consistency, all while outperforming brazed and solid carbide tooling. i-Form tools will increase your productivity, minimize setup times, and eliminate regrind tool float and inconsistency.

- Holders have coolant-through capabilities.
- Holders can utilize standard inserts, Insta-Quote® inserts, and/or special insert designs.



i-Form Custom Indexable Drill / Form Tool System

Α



Special Designs | T-A[®] Products

Α



T-A IC Drill with Back Chamfer Insert T-A 1 Step Stub Length



T-A IC Drill

T-A 2 Step IC Drill



T-A Counter Bore Tool with Micro Adjustable Cartridge



T-A Form Drill with Adjustable Cartridge



T-A Multiple Step Drill with Adjustable Cartridge



T-A Large Diameter Multiple Step IC Drill



T-A Deburr Drill



T-A IC Drill with Customer Defined Shank



T-A Deep Hole Drill with Customer Defined Design



T-A Chrome Bearing Drill with Customer Defined Shank



T-A 1 Step IC Drill with Flat Bottom Insert



T-A Form Drill



T-A Drill with Special Holder and Insert Design

Special Designs | Other Products



AccuPort 432® Special Length

AccuThread[®] 856 with Through Coolant



Superion[®] Solid Carbide with AM200® Coating



GEN3SYS® XT with IC Inserts and Special Body



GEN3SYS® XT with Morse Taper Shank



ALVAN[®] Ring Style Reamer with Special Length

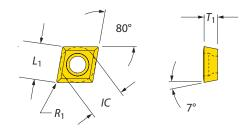
Α

Е

QDSI 34™ Inserts

80° Diamond | 55° Diamond

0



80° Diamond Inserts

	Imperia	al (inch)	1		Metric	c (mm)	I			•	
									ANSI		
IC	L ₁	<i>T</i> ₁	R ₁	IC	L ₁	<i>T</i> ₁	R ₁	Part No.	Designation	Torx Screw	Torx [®] Driver
0.250	0.249	0.094	0.008	6.35	6.32	2.39	0.20	CCGT-060202	CCGT 2(1.5)0.5	7256-IP8-1	8IP-8
0.250	0.247	0.094	0.016	6.35	6.28	2.39	0.40	CCMT-060204	CCMT 2(1.5)1	7256-IP8-1	8IP-8
0.250	0.244	0.094	0.031	6.35	6.21	2.39	0.79	CCMT-060208	CCMT 2(1.5)2	7256-IP8-1	8IP-8
0.250	0.244	0.156	0.031	6.35	6.21	3.96	0.79	CCGT-06T308	CCGT 2(2.5)2	7256-IP8-1	8IP-8
0.375	0.374	0.156	0.008	9.53	9.49	3.96	0.20	CCGT-09T302	CCGT 3(2.5)0.5	7359-IP15-1	8IP-15
0.375	0.372	0.156	0.016	9.53	9.46	3.96	0.40	CCMT-09T304	CCMT 3(2.5)1	7359-IP15-1	8IP-15
0.375	0.369	0.156	0.031	9.53	9.39	3.96	0.79	ССМТ-09Т308	CCMT 3(2.5)2	7359-IP15-1	8IP-15
0.500	0.497	0.188	0.016	12.70	12.63	4.76	0.40	CCMT-120404	CCMT 431	745105-IP20-1	8IP-20
0.500	0.494	0.188	0.031	12.70	12.56	4.76	0.79	CCMT-120408	CCMT 432	745105-IP20-1	8IP-20

NOTE: QDSI 34 inserts are utilized only in special ICS holders. Speeds and feeds for QDSI 34 inserts are determined by drill insert.



L_1 L_1 R_1 IC T°

55° Diamond Inserts

	Imperia	al (inch)			Metri	c (mm)					
									ANSI		
IC	L ₁	<i>T</i> ₁	R ₁	IC	L ₁	<i>T</i> ₁	R ₁	Part No.	Designation	Torx Screw	Torx [®] Driver
0.250	0.243	0.094	0.008	6.35	6.18	2.39	0.008	DCGT-070202	DCGT 2(1.5)0.5	7256-IP8-1	8IP-8
0.250	0.237	0.094	0.016	6.35	6.01	2.39	0.016	DCMT-070204	DCMT 2(1.5)1	7256-IP8-1	8IP-8
0.250	0.223	0.094	0.031	6.35	5.67	2.39	0.031	DCMT-070208	DCMT 2(1.5)2	7256-IP8-1	8IP-8
0.375	0.362	0.156	0.016	9.53	9.19	3.96	0.016	DCMT-11T304	DCMT 3(2.5)1	7359-IP15-1	8IP-15
0.375	0.348	0.156	0.031	9.53	8.85	3.96	0.031	DCMT-11T308	DCMT 3(2.5)2	7359-IP15-1	8IP-15

NOTE: QDSI 34 inserts are utilized only in special ICS holders. Speeds and feeds for QDSI 34 inserts are determined by drill insert.

Α

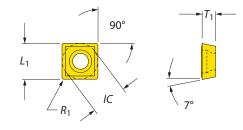
В

Х

QDSI 34™ Inserts

Square | 60° Triangle

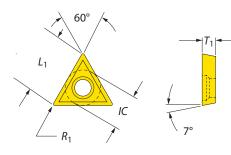




Square Inserts

	Imperia	al (inch)			Metrie	: (mm)					
									ANSI		
IC	L ₁	T ₁	R ₁	IC	L ₁	<i>T</i> ₁	R ₁	Part No.	Designation	Torx Screw	Torx [®] Driver
0.375	0.375	0.156	0.016	9.53	9.53	3.96	0.40	SCMT-09T304	SCMT 3(2.5)1	7359-IP15-1	8IP-15

NOTE: QDSI 34 inserts are utilized only in special ICS holders. Speeds and feeds for QDSI 34 inserts are determined by drill insert.



60° Triangle Inserts

	Imperia	al (inch)			Metrio	: (mm)					
IC	L ₁	T ₁	<i>R</i> ₁	ю	L ₁	<i>T</i> 1	<i>R</i> ₁	Part No.	ANSI Designation	Torx Screw	Torx [®] Driver
0.156	0.259	0.078	0.008	3.97	6.58	1.98	0.20	TCGT-06T102	TCGT 1.2(1.2)0.5	724-IP6-1	8IP-6
0.156	0.248	0.078	0.016	3.97	6.29	1.98	0.40	TCGT-06T104	TCGT 1.2(1.2)1	724-IP6-1	8IP-6
0.156	0.225	0.078	0.031	3.97	5.71	1.98	0.79	TCGT-06T108	TCGT 1.2(1.2)2	724-IP6-1	8IP-6
0.219	0.367	0.094	0.008	5.65	9.33	2.39	0.20	TCGT-090202	TCGT 1.8(1.5)0.5	7225-IP7-1	8IP-7
0.219	0.356	0.094	0.016	5.65	9.04	2.39	0.40	TCGT-090204	TCGT 1.8(1.5)1	7225-IP7-1	8IP-7
0.219	0.333	0.094	0.031	5.65	8.46	2.39	0.79	TCGT-090208	TCGT 1.8(1.5)2	7225-IP7-1	8IP-7
0.250	0.422	0.094	0.008	6.35	10.71	2.39	0.20	TCGT-110202	TCGT 2(1.5)0.5	7256-IP8-1	8IP-8
0.250	0.410	0.094	0.016	6.35	10.42	2.39	0.40	TCMT-110204	TCMT 2(1.5)1	7256-IP8-1	8IP-8
0.250	0.387	0.094	0.031	6.35	9.84	2.39	0.79	TCMT-110208	TCMT 2(1.5)2	7256-IP8-1	8IP-8
0.375	0.627	0.156	0.016	9.53	15.92	3.96	0.40	TCMT-16T304	TCMT 3(2.5)1	7359-IP15-1	8IP-15
0.375	0.604	0.156	0.031	9.53	15.34	3.96	0.79	TCMT-16T308	TCMT 3(2.5)2	7359-IP15-1	8IP-15
0.500	0.820	0.188	0.031	12.70	20.83	4.76	0.79	TCGT-220408	TCGT 432	745105-IP20-1	8IP-20

NOTE: QDSI 34 inserts are utilized only in special ICS holders. Speeds and feeds for QDSI 34 inserts are determined by drill insert.

С

Α

DRILLING

В

Е

Special Tooling

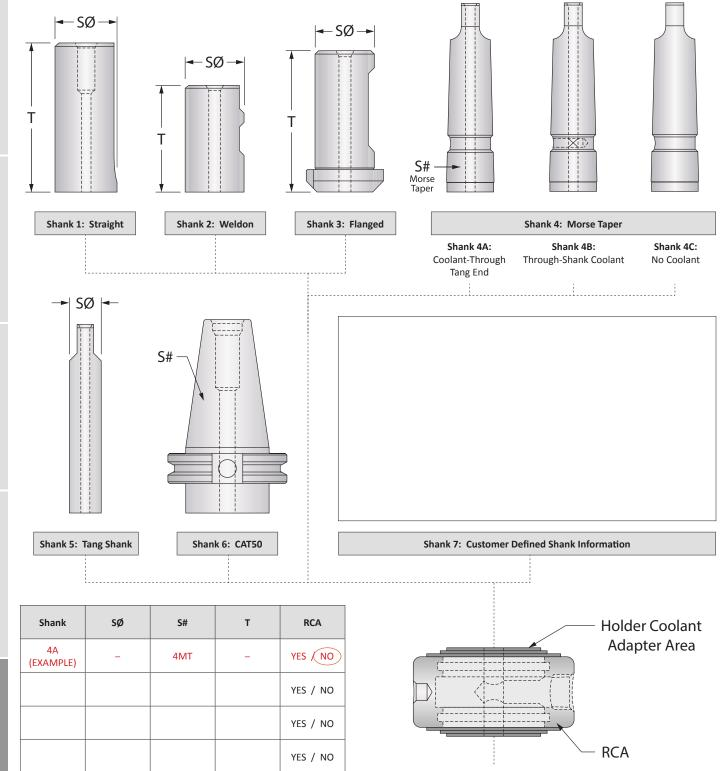
Complete Your Design

Show Us What You Need

These pages have been included so you can assist us with defining your special tooling requirements.

- Select a Shank (1 6), or define Shank 7.
- Indicate if the shank will be used with or without a Rotary Coolant Adapter (RCA).

We ask that you define your hole profile and offer an example of a tool form to help us with the design process. Tools 1 - 5 cover only a small portion of our capabilities, so feel free to use your imagination. Please scan these pages, record your information in the boxes on the next page, and email the information for our quickest response.



Α

В

Ε

THREADING

Χ

Α

DRILLING

В

BORING

С


REAMING

D

BURNISHING

Е

THREADING



Item	Tool	A ₁	A ₂	A ₃	B ₁	B ₂	B ₃	с	DØ	ΕØ	FØ	G	L	м		
EXAMPLE	5	30°	_	-	1.00	_	_	0.25	0.620	1.25	-	-	4.50	3.00		
Name:							Company	r:								

Email: Phone: Distributor (if known): Customer Signature: Date:	Name:		Company:	
Customer Signature: Date:	Email:	Phone:	Distributor (if known):	
	Customer Signature:			Date:

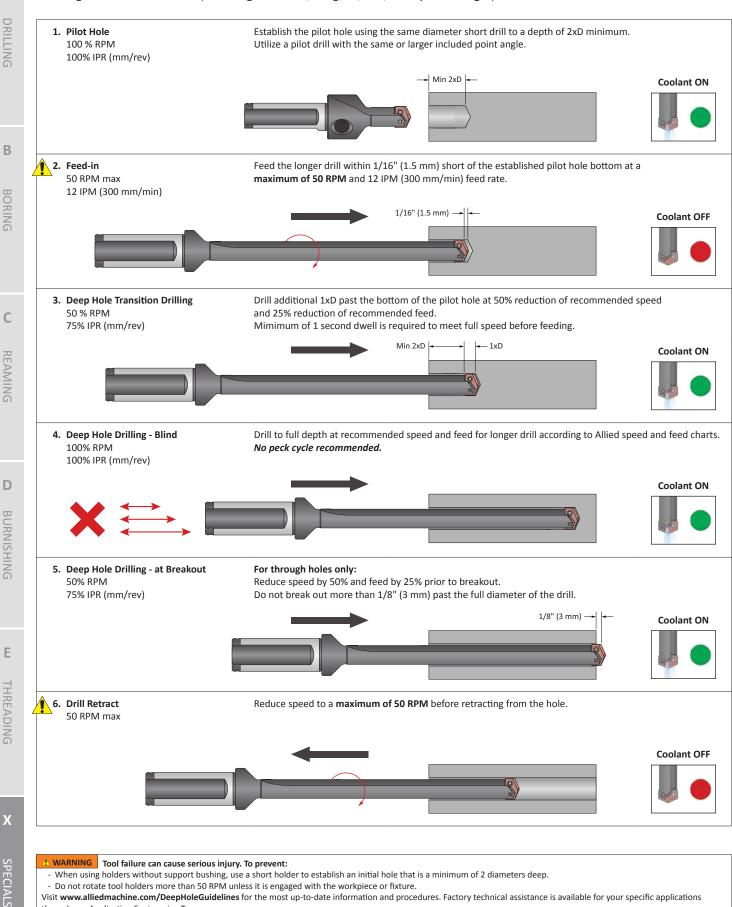
www.alliedmachine.com | 1.330.343.4283

Please be sure to include shank and coolant information from the previous page when sending tool designs.



Α





- When using holders without support bushing, use a short holder to establish an initial hole that is a minimum of 2 diameters deep.

- Do not rotate tool holders more than 50 RPM unless it is engaged with the workpiece or fixture.

Visit www.alliedmachine.com/DeepHoleGuidelines for the most up-to-date information and procedures. Factory technical assistance is available for your specific applications through our Application Engineering Team.

Note	S	 		 		 	 	 							 А
															_
														 	DRILLING
															 ING
															В
															-
															BORING
															NG
															С
															RE
															REAMING
															NG
							 								D
														 	D
														 	BUR
															ISIN
															BURNISHING
										 				 	 Е
										 				 	 THR
															THREADING
															ING
															v
															X
															IS
															SPECIALS
															ALS

Distributor PO #

The following must be filled out completely before your test will be considered.

Distributor Inform	ation				End User Inform	ation		
Company Name:					Company Name:			
Contact:					Contact:			
Account Number:					Industry:			
Phone:					Phone: _			
Email:					Email: _			
Current Process	List all tooling, coat	ings,	substra	ites, speeds and feeds,	tool life, and any problems	s you are exper	iencing.	
Test Objective	List what would ma	ike th	is a suc	cessful test (i.e. penetra	ation rate, finish, tool life,	hole size, etc.)		
Application Inform	nation							
Hole Diameter:		_ in/	mm	Tolerance:		Material:		
							(4150, A36	5, cast iron, etc.)
Preexisting Diameter	r:	_ in/	mm	Depth of Cut:	in/mm	Hardness:		
							(В	HN, Rc)
Required Finish:		_ RN	1S			State:	(Casting ho	ot rolled, forging)
Machine Informat	ion							
Machine Type:				Builder:			Model #:	
	(Lathe, screw machine,				(Haas, Mori Seiki, e			
Shank Required:							Power:	HP/KW
	(CAT50, Mors	e tap	er, etc.)					
Rigidity:	Orientation:		Тоо	l Rotating:			Thrust:	lbs/N
Excellent	Vertical			Yes				
Good	Horizontal			No				
Devr Poor								
Coolant Informati	on							
Coolant Delivery: _			ugh tool,		Coolant Pressure	:		PSI / bar
		(1110	ugii tooi,	1000)				
Coolant Type: _	(Air mist, o	il, syr	ithetic, w	vater soluble, etc.)	Coolant Volume:			GPM / LPM
	3							<u>d Machi</u>
Requested Tooling			QTY	Item Number		(e)	SEN	GINEERII
Requested Tooling QTY Item Number			QII					
-			QII				Allied	Machine & Engine
-							Allied	Machine & Engine 120 Deeds Dover, OH 4

Telephone: (330) 343-4283 Toll Free USA & Canada: (800) 321-5537 Email: info@alliedmachine.com



Warranty Information

Allied Machine & Engineering ("Allied Machine") warrants to original equipment manufacturers, distributors, industrial and commercial users of its products for one year from the original date of sale that each new product manufactured or supplied by Allied Machine shall be free from defects in material and workmanship.

Allied Machine's sole and exclusive obligation under this warranty is limited to, at its option, without additional charge, replacing or repairing this product or issuing a credit. For this warranty to be applied, the product must be returned freight prepaid to the plant designated by an Allied Machine representative and which, upon inspection, is determined by Allied Machine to be defective in material and workmanship.

Complete information as to operating conditions, machine, setup, and the application of cutting fluid should accompany any product returned for inspection. This warranty shall not apply to any Allied Machine products which have been subjected to misuse, abuse, improper operating conditions, improper machine setup or improper application of cutting fluid or which have been repaired or altered if such repair or alteration, in the judgement of Allied Machine, would adversely affect the performance of the product.

THIS WARRANTY IS IN LIEU OF ALL OTHER WARRANTIES, EXPRESS OR IMPLIED, INCLUDING ANY IMPLIED WARRANTY OF MERCHANTABILITY OR FITNESS FOR A PARTICULAR PURPOSE. Allied Machine shall have no liability or responsibility for any claim, whether in contract, tort or otherwise, for any loss or damage arising out of, connected with, or resulting from the manufacture, sale, delivery or use of any product sold hereunder, in excess of the cost of replacement or repair as provided herein.

Allied Machine shall not be liable in contract or in tort (including, without limitation, negligence, strict liability or otherwise) for economic losses of any kind or for any special, incidental, indirect, consequential, punitive or exemplary damages arising in any way out of the performance of, or failure to perform this agreement.

ALL PRICES, DELIVERIES, DESIGNS, AND MATERIALS ARE SUBJECT TO CHANGE WITHOUT NOTICE.







Allied Machine & Engineering is registered to ISO 9001:2015 by DQS. Wohlhaupter GmbH is egistered to ISO 9001:2015 by QUACERT. Allied Machine & Engineering Co. Europe Ltd. is registered to ISO 9001:2015 by bsi.

United States

Allied Machine & Engineering 120 Deeds Drive Dover OH 44622 United States **Phone:** +1.330.343.4283

Toll Free USA and Canada: 800.321.5537

Toll Free USA and Canada: 800.223.5140

Allied Machine & Engineering 485 W Third Street Dover OH 44622 United States **Phone:** +1.330.343.4283

Phone:

Toll Free USA and Canada: 800.321.5537

Europe

Allied Machine & Engineering Co. (Europe) Ltd 93 Vantage Point Pensnett Estate Kingswinford West Midlands DY6 7FR England

Wohlhaupter[®] GmbH Maybachstrasse 4

Maybachstrasse 4 Postfach 1264 72636 Frickenhausen Germany

Asia

Wohlhaupter® India Pvt. Ltd. B-23, 3rd Floor B Block Community Centre Janakpuri, New Delhi - 110058 India **Phone:** +49 (0) 7022 408-0

+44 (0) 1384 400 900

Phone: +91 (0) 11.41827044

Your local Allied Machine representative:

www.alliedmachine.com

Allied Machine & Engineering is registered to **ISO 9001:2015** by DQS. Wohlhaupter GmbH is registered to **ISO 9001:2015** by QUACERT. Allied Machine & Engineering Co. (Europe) Ltd is registered to **ISO 9001:2015** by bsi.



Copyright © 2025 Allied Machine and Engineering Corp. – All rights reserved. All trademarks designated with the ® symbol are registered in the United States and other countries. Available Online Only: AMPC-X Publish Date: May 2025